







Hashtomin Noor Co.

Hashtomin Noor Co. with Samen Ferforge Brand, the biggest manufacturing complex of forged pieces in Iran and the Middle East and well known among the pioneer companies in forged industry across the world. The complex is located in 45 km South East of Tehran, Jamalabad industrial zone in an area of 80,000 square meters of open space and 50,000 square meters production hall. The company employing 1400 direct human force and produces 58,000 tons of artifacts annually. The factory has different units including iron smelting, Casting, peeling, molding, CNC milling, machine building, hot and cold rolling, pressing, CO₂ welding, warehouse, forging and painting hall using Electrostatic systems.

Samen Ferforge Official Website



WWW.SAMENFERFORGE.COM

- Visible for all Platforms (•)
- Customer Registering

 •
- Many other Serviced

 •



For the First time in Iran

- Online Payment and Delivery
- Check All Products in 3D
- Walk through the factory all in virtual 3D
- Simple Three Lingual User interface
- Updated Price list based on Global changes
- Product Searching option by Voice















Desing Unit - Digital Design



CNC - Mold Creating

Samen CNC Unit is using full automatic CNC milling machines to make metal templates, the templates are precisely milled to deliver high quality patterns. Later in Sand Shooting Unit the templates are mounted on sand shooting machines to make sand molds. Finally in Sand Casting Unit, sand molds are matched together to create cavities where the melt would fill in and harden inside.



CNC - Mold Creating





Raw Material Warehouse



Bending









Furnace Bending



CNC cut machine



Blacksmith Unit

Welding is known as the best way to splice metal pieces together. In order to achieve best quality of wrought iron products and improve tolerance against pressure and breaking, Samen has equipped the blacksmith unit with Co2 welding machines which give a high standard performance and a 600 tones daily production by 160 blacksmiths.



Blacksmith



Frame Bending



Welding





Furnaces Color




Color Waterfall Room



Faux Painting










Molds



Shot Blasting










Export Unit



Shot Blast



Accessories


Shot Blast

Wrought iron products spend a long process from cutting, casting to welding. Before the finish job the surface should be clean and rough enough to be properly painted. In order to achieve so the Cast iron and wrought iron pieces are passed through Shot Blast machines to polish the surface.





Samen Ferforge Projects +5000 Projects





Elysee

Information Table

Luxury Door

INFORMATION	CODE	SIDE HEIGHT	MIDDLE HEIGHT	LENGHT	TOTAL WEIGHT
DOUBLE DOOR	3533	280	460	330	1000
SINGLE DOOR	3534	280	350	110	300
FENCE	3535	160	320	170	240
COLUMN	3536	280	320	60x60	440










Elysee Palace

This design is inspired by the popular Front Gate of the Museum, Elysee in France. This magnificent Entrance is rated as one of our finest products due to its beautiful gesture and design and so we tried our best to get a nice adaptation from it. Samen Ferforge company designers managed to create the same door, with the same features based on the remaining pictures and documents. Elysee is currently known as the most popular product in our Lux Category.

Product Code:

3533



Elysee Door

This gate was designed by a French architect in 1900. Certainly, it's one of the most beautiful doors in the world, the door is installed in the entrance of Petit palace a famous museum in France. It has become fashionable since it gives an impressive beauty to every building. According to customer orientation and requirements Hashtomin Noor Metal Industries Co, has started to design and localize the gate with international standards of forging industry. Wrought iron and cast iron of the gate is made with the best quality in the country. After more than a century this gate is fashionable and still shining like jewel.

DESIGN WORKING TIME (hr)

Casting Time: 22.5 Welding Time: 202 Painting Time: 75



Product Code: 3533





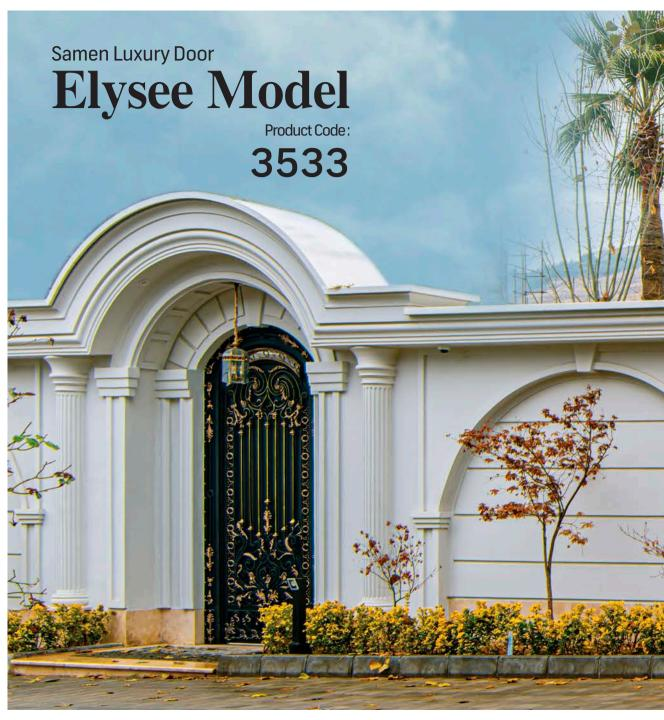
Elysee Stairway













Elysee Palace


Double & Single Elysee Luxury Door

This door width is about 5 meters. Samen ferforge will create each product based on customer building dimensions.

Product Code:











Elysee Palace



Scan by Samen App

Product Code:

3533













Product Code: South Elysee Model 3533 0707070 7 07070




Elysee Stair

Luxury Stair

Elysee Stairway is designed based on its original Model in France. Samen Ferforge use its professional team to design and create suitable Stairway model for Elysee production set. Elysee design is inspired by the popular Front Gate of the Museum, Elysee in France. This magnificent entrance is rated as one of our finest products due to its beautiful gesture and design and so we tried our best to get a nice adaptation from it.

Product Code:



Elysee Fence

Luxury Fence



Product Code:










Elysee Door

Luxury Door

Product Code:







Elysee Grills

Luxury Grill



DESIGN WORKING TIME (hr)

CastingTime: 22.5

WeldingTime: 202

PaintingTime: 75








Elysee Fence

Luxury Fence

SAMEN FERFORGE

Hashtomin Noor Metal Industries, The First Door & Forged Pieces Producer in Middle East


Product Code:





Elysee Stairway

Product Code: 4257






Elysee Stairway

Luxury Stairway

Product Code:





CHAMPS ELYSEE MODEL

Luxury Door

Description

The Champs-Elysees is the luxurious street and the main thoroughfares of Paris. The French call it "the most beautiful avenue in the world". It is one of the most famous streets in the world, with plenty of beauty, as well as the terrace cafe, shops, and luxury theatres. The Elysees refers to the Elysees field, and the Elysées Palace is located near the street. The Samen Ferforge Complex has chosen the Champs-Elysees model from a grand mansion on the same street. Original doors are very tall in France but due to regional constraints, Samen Ferforge has raised the height of this model to standard height and launched a merit plan. The Champs-Elysees have been decorated as the orchard. It has made many elements such as leaves, flowers, and curlicue. The skein in the Champs-Elysees is quite different from other models. The great arcs in the frame of the door reduced the strength concept of the iron, and its majestic crown is doubly impressive. Density wise, this door is ranked as a middle one but is spectacular because of voluminous and massive elements it shows brilliantly. It is the glory of Samen Ferforge to decorate your edifices by the best possible designs around the world.

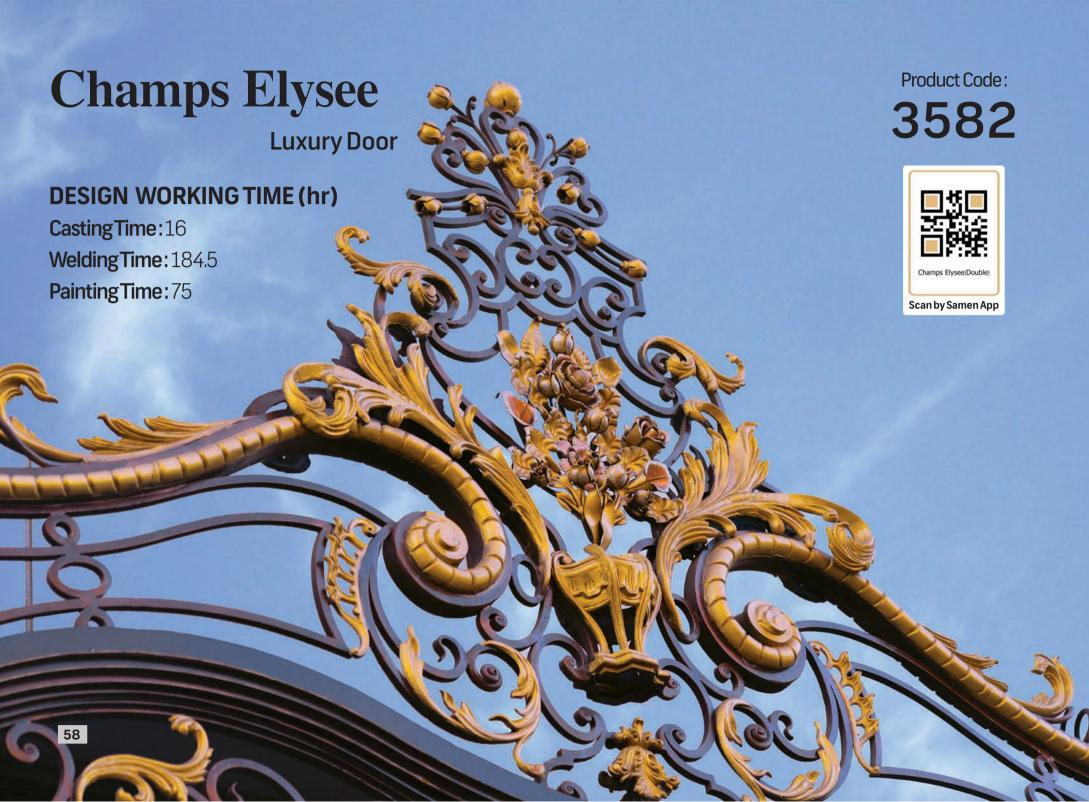
Information Table

INFORMATION	CODE	SIDE HEIGHT	MIDDLEHEIGHT	LENGHT	TOTALWEIGHT
DOUBLE DOOR	3582	275	520	330	1060
SINGLE DOOR	3583	275	380	110	260
FENCE	3584	150	275	180	210
COLUMN	3585	275	300	50x50	











SENS MODEL

Luxury Door

Description

Sens is the first Cathedral which was built in Gothic architectural style. It is a national monument of France. The structure was finally completed in the 16th century. The Architecture of sens is in fluenced by William of sens a famous architect.

Information Table

INFORMATION	CODE	SIDE HEIGHT	MIDDLEHEIGHT	LENGHT	TOTALWEIGHT
DOUBLE DOOR	3545	300	410	330	900
SINGLE DOOR	3546	300	370	110	280
FENCE	3547	140	210	150	210
COLUMN	3548	300	330	50x50	



PRODUCT CODE




Sens

Luxury Door

The Sens is inspired by the beautiful and outstanding features of a gate that belongs to a Church with the same name. This Particular Church which is built in the 18th century in France bares many particular designs and gothic elements. This gate with complex designs and patterns can serve a royal-looking role in any building with any kind of architecture. Our designers have always been looking after different cultures and histories to find inspiration. this consideration has made us capable of making different designs based on different expectations. different designs allowed us to serve even more people with our services.







Sens

Luxury Door

Sens is the first Cathedral which was built in the Gothic architectural style. It is a national monument of France. The structure was finally completed in the 16th century. The architecture of its choir influenced through the architect William of Sens.



Product Code:





Sens

Luxury Double & Single Door

DESIGN WORKING TIME (hr)


Casting Time: 9


Welding Time: 142

Painting Time: 75



Product Code:





Sens Luxury Grill

DESIGN WORKING TIME (hr)


Casting Time: 9

Welding Time: 142

Painting Time: 75



Scan by Samen App




Sens Luxury Door




Product Code:










San Francisco

Luxury Griil



Due to the variety of our Wrought Iron hand crafts, We need new and unique designs. Relaying on our designer, We have brought you a variety of luxury products. Handrails have always been noted very important for the customers when they build staircase Samen Ferforge has a wide range of stair cases, handrails, fences.


San Francisco

Luxury Stair



Product Code:





BUCKINGHAM MODEL

Luxury Door

Description

Buckingham palace in Plymouth city is architectured based on the neoclassic style. This royal palace was the official residence of London's kings and their relatives in the UK. Buckingham door is a luxury one with a medium height. It has a smooth and well-ordered network bundle. The forging circles from the genus of iron to the distant beauty are surrounded by objects and guides the viewer's eye to the middle. Simplicity is one of its advantages. Simple poles, robust skeletons, and low-curved lines all made a stylish but graceful door. Wherever the large and tall structures are not appropriate to use, Buckingham doors not only have good performance but also have very attractive sight. A marvel at Buckingham palace is the doors that attract visitors and artists from around the world to watch.

Information Table

INFORMATION	CODE	SIDE HEIGHT	MIDDLE HEIGHT	LENGHT	TOTALWEIGHT
DOUBLE DOOR	3590	275	350	330	720
SINGLE DOOR	3591	275	310	110	260
FENCE	3592	150	220	185	207
COLUMN	3593	280	310	55x55	275



3590 PRODUCT CODE







Product Code:

3590

Buckingham is one of the newest products which has been added to the Lux Collection recently. The extensive use of Profiles has added a modern touch to the product and has made Buckingham more suitable for constructions which are made with minimalistic features. The other case to consider about this product is the involvement of Ferforge parts at the top of the door, which has added a pleasant gesture. These new doors are all light-weighted and also there is the option of installing metal sheet at the back.

AUSTRIA MODEL

Luxury Door

Description

There are no restrictions on the art of Ferforge. This is one of the greatest features of this art. The forefront of Austria is the combination of metal-sheets, iron and cast iron. Genuine ferforge techniques are shown in Austria's doors. The 3D structure of several bouquets in the crown in Austria's door has created a wide range of visions for the product. Three-dimensional leaves are also used in the poles of this door. The very large and arduous crown of Austria has made the door more popular.

Information Table

INFORMATION	CODE	SIDE HEIGHT	MIDDLEHEIGHT	LENGHT	TOTALWEIGHT
DOUBLE DOOR	3549	290	480	330	1030
SINGLE DOOR	3550	290	365	110	280
FENCE	3551	155	290	180	253
COLUMN	3552	305	330	55x55	230



PRODUCT CODE











Austria

Luxury Door

There are no restrictions on the art of Ferforge. This is one of the greatest features of this art. The forefront of Austria is the combination of metal-sheets, iron and cast iron. Genuine ferforge techniques are shown in Austria's doors. The 3D structure of several bouquets in the crown in Austria's door has created a wide range of visions for the product. Three-dimensional leaves are also used in the poles of this door. The very large and arduous crown of Austria has made the door more popular.



Product Code:



Austria

Luxury Stair


DESIGN WORKING TIME (hr)

CastingTime: 21.5

WeldingTime: 200

PaintingTime: 75








Austria

Luxury Door

Austria is one of the newest designs which is recently added to our lux category. This Door is simple, only the excessive use of details has made this Gate into a lux and Royal-looking Product. In this Product, different kinds of materials are all used to create one unique, beautiful Product. Cast Iron Parts along with Iron Parts and Sheets are laid out beautifully. Many other factors are involved in this Production, such as creating an original pattern with taking in all the safety and global standards together. All is done to create one perfect masterpiece.





MONACO MODEL

Luxury Door

Description

Monaco is designed for the royal white house of the Grim Aldi royal family in Europe. There are many twists and swings in this structure, as well as large bunches of flowers, such as comets, represent elegance. The technique of using parallel profiles, endurance and beauty have led to the ultimate goal. The main skein is designed as a staircase leading to the visualization of a dominant and anaglyph of the frame. The head of a door is a symbol of endurance. In the center of this head, a snoot with parallel elements can be seen only with the hand-arts of a blacksmith. The Monaco door is like a garden full of artistry and the empowerment of a blacksmith. The crown height of Monaco is classified in the tall category, due to a high crown at the top of Monaco. The facade of the traditional and modern buildings both are compatible with the architectural style of Monaco.

Information Table

INFORMATION	CODE	SIDE HEIGHT	MIDDLE HEIGHT	LENGHT	TOTALWEIGHT
DOUBLE DOOR	3586	300	500	330	900
SINGLE DOOR	3587	270	385	110	330
FENCE	3588	150	270	180	190
COLUMN	3589	310	340	55x55	225
















Kahkeshan

Luxury Stairs

A very beautiful handrail makes you feel relax in the stairways. To cover the simple design of stairways, and increase their strength, Samen Ferforge designed the columns.




Product Code:

Product Code: 2311



Kahkeshan

Luxury Stairs





Brelian


Luxury Door

The lobby door is normally located on the entrance of the building and has a significant impact on the facade. This Brelian lobby door which is for closed space is the combination of Iranian and European arts. The circular volute decorated with large ornamental flowers are positioned symmetrically at the center and shows off to the eyes of the viewer. The lobby doors are usually referred to as openings height. These doors have a lot of maneuverability and designs. The Brelian Lobby Door is very famous among the lobby doors. Brelian's beautiful structure easily has artistic eminence, soft arc, and intelligent design.



Scan by Samen App

Product Code:









Information Table

INFORMATION	CODE	SIDE HEIGHT	MIDDLE HEIGHT	LENGHT	TOTALWEIGHT
DOUBLE DOOR	3594	300	410	220	750


Opening height of the door is 270 cm.







Brelian Model



Luxury Fence



Brelian Fence









Morvarid

Luxury Stair

Based on customer orientations and requirements, Samen Ferforge Co. started designing and fabrication at the level of international standards of forged industries. Wrought Iron and cast Iron of doors are the best quality in the country. After more than a century, the originated design of the door is like a shining jewel among other doors.



VENUS MODEL


Luxury Door

Description

The most updated and complex techniques of Ferforge are used to manufacture this door. Different bouquets with real depth are used in this door. Because of many complications in different parts as well as taking advantage of the reinforcing iron petals, they have given glorious appearance to this door. One reason for using the petals is to make pieces that cannot be implemented by cast iron. Definitely, Venus is one of the most distinct and unique doors of Samen Ferforge. This door is available in a full set. Venus is a combination of art and industry. It has become highly successful and has more credit than ever been credited to the capabilities of expert blacksmiths of Samen Ferforge. In Venus, there are many capacities of a door and can be used for very large spaces, as well as small spaces.

INFORMATION	CODE	SIDE HEIGHT	MIDDLEHEIGHT	LENGHT	TOTALWEIGHT
DOUBLE DOOR	3599	300	430	330	1020
SINGLE DOOR	3600	280	340	110	320
FENCE	3601	140	225	150	219
COLUMN	3602	300	330	55x55	285









Venus

Luxury Double & Single Door





Venus

Excessive use of Wrought Iron Flowers in this door has created a beautiful entrance. Creating the Venus is time consuming but it worth the effort since the result is one magnificent Product. Venus is designed through absolute care and attention to create one of the most authentic entries among our Lux collection.



Versailles

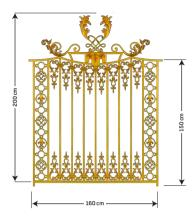
Luxury Fences



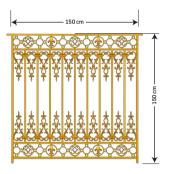
Information Table

INFORMATION	CODE	SIDE HEIGHT	MIDDLE HEIGHT	LENGHT	TOTALWEIGHT
DOUBLE DOOR	3537	300	430	330	1020
SINGLE DOOR	3538	300	350	110	320

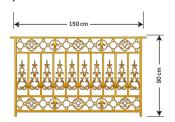
| Window Protector



Medium Fence



Small Fence



Versailles

Luxury Door


Versailles is also inspired by one of the most outstanding sites of France. The design is driven from the brilliantly fabricated gate of a castle with the same name. Versailles is currently known as the most famous castle in the world due to its incredibly breathtaking design and features. Samen's designers has always look after different cultures and history to find inspiration. this consideration has made us capable of making different designs based on different expectations. different designs made us a popular producer of Ferforge in many various countries around the world.


DESIGN WORKING TIME (hr)

Casting Time: 10 Welding Time: 123.5 Painting Time: 75



Scan by Samen App






Versailles Model

Versailles Luxury Door





Versailles

The Versailles Golden gate was rebuilt in 2008. This gate was destroyed by ordinary people during French revolution. The reconstruction of this 80-meter gate that has been covered with 100000 gold sheets, has been funded with the help of private sponsors.

ROYAL MODEL

Luxury Door

Description

Royal Model is a little like New luxury door but when you look closer you will see more details and big diffrences. Royal door has a great grid element at center that focus your view point. This door has many cross lines which made with profiles.

INFORMATION	CODE	SIDE HEIGHT	MIDDLEHEIGHT	LENGHT	TOTALWEIGHT
DOUBLE DOOR	3688	320	420	330	750
SINGLE DOOR	3689	300		110	320
FENCE	3690	150	200	180	210
COLUMN	3691	300	330	50x50	355



PRODUCT CODE















New Luxury

Samen Ferforge with the help of its experts provides a well-defined version based on the project. Large handles, a big forehead, and heavy cornice are important features of this door. The decoration of the upper part is carried out by a variety of leaves and flowers covering their straw-made fabric. This is designed without the crown and is special for places that the top is covered.

DESIGN WORKING TIME (hr)

CastingTime:10
WeldingTime:123.5
PaintingTime:75






ROYAL CHENARAN MODEL Luxury Door

Each region of the country and city has its own Architecture. Samen Ferforge can satisfy all kinds of customers with different styles. Elegance design of Samen Ferforge Chenaran is used in most famous places of the city.

INFORMATION	CODE	SIDE HEIGHT	MIDDLE HEIGHT	LENGHT	TOTALWEIGHT
DOUBLE DOOR	3528	240	365	330	660
SINGLE DOOR	3529	240	315	110	250
FENCE	3530	135	200	180	
COLUMN	3531	240	270	50x50	

Product Code:










CastingTime:2

WeldingTime:120

PaintingTime: 75



Custom Models



Samen Ferforge Design unit create custom models for each customer.

DESIGN WORKING TIME (hr)

CastingTime: 2 WeldingTime: 120 PaintingTime: 75

Product Code:

3528

Royal Chenaran Luxury Door

In the designing team of SamenFerforge, we have always tried to meet up with all our customer's satisfaction in the finest possible way. The first step was to use high-quality materials and then to provide our products in different designs. Some buildings are designed with complex architecture and the use of a simple door can highlight their features. In this case, Royal Chenaran is designed to represent beauty and class while being assembled in the simplest possible way.







Product Code: 3528



Royal Chenaran

Luxury Fence, Double & Single Door







Pichak

Luxury Door

Pichak design is a symbol of the beauty of God's creation. Benefiting beautiful nature, modeling animals and plants in products is a goal of Samen Ferforge Company. End of the straps resembles a snail in the mind, and the leaves in the fence are symbols of cypress, pine, tulips, and other beautiful plants. The beautiful crown of the door gives power and majesty to the building.



Product Code:

3443








Pichak

Luxury Door

INFORMATION	CODE	SIDE HEIGHT	MIDDLE HEIGHT	LENGHT	TOTALWEIGHT
DOUBLE DOOR	3443	240	385	330	700
SINGLE DOOR	3444	240	360	110	270
FENCE	3445	160	250	165	
COLUMN	3446	240	285	50x50	235









Pichack is exclusively designed to represent every inch of the nature. Many features included in this design are resembling something in nature. Any living thing. The absolute care in the details has made Pichack as a popular choice for modern architecture and modern designs of buildings. For this door, as well as many other gates that we produce in Samen Ferforge you could order a cover at the back of different kinds. Yet the best option would be the metal sheets.















Pichak

Luxury Door









Fence And Protector

Luxury Fence





Fence And Protector

Luxury Fence

Samen Ferforge has designed a pillar which make the staircase installation easier and even more beautiful. The above handrail is a combination of cast iron and wrought iron flowers which triggers a good feeling while passing through the staircase.







Laleh

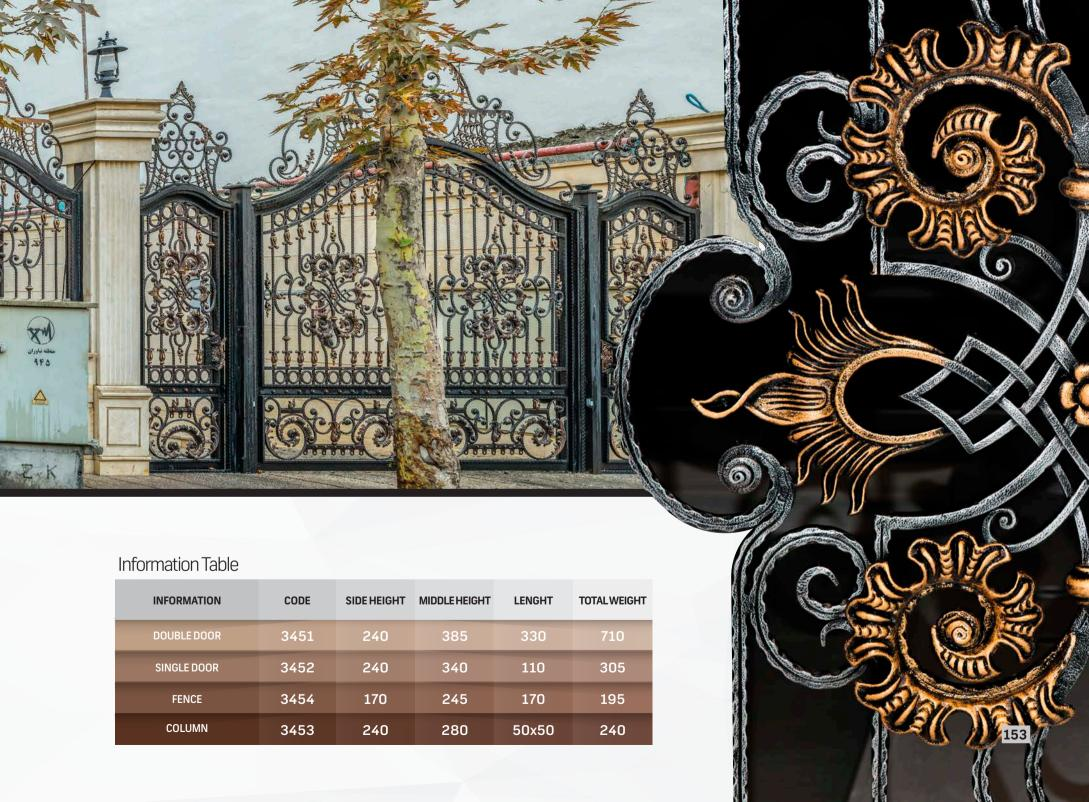
Luxury Door

The design of Laleh door is the one which mix simplicity and complexity at the same time. The complexity and plentifullness in the middle that is integrated with simplicity of the sides is charming and brings beauty to every passerby. With a closer look at the door the motifs and patterns of a beautiful carpet which is called Toranj evokes in Iranians minds.



Scan by Samen App





























Luxury Door

Samen Ferforge is proud of this product, unique Persian architect is manifesting from all components of the door, that's why it was a hot sance door first rank from 2009 to 2016, and widely used in civil designs.


DESIGN WORKING TIME (hr)

CastingTime:7 WeldingTime:80 PaintingTime:75

160









The beauty and delicateness of the design of the Iranian culture have made this door an outstanding example of this region and countries great history. This door has made it to the top sold out products of Samen Ferforge during years of 88 to 95. You can spot this design anywhere around the town.








Luxury Door


DESIGN WORKING TIME (hr)

CastingTime:7

WeldingTime:80

PaintingTime: 75







Luxury Fence

DESIGN WORKING TIME (hr)

CastingTime:7 WeldingTime:80 PaintingTime:75


Luxury Fence





Turk Grill


Luxury Stairway & Grill



Product Code:

4233





If you look at the heart of the door, you would see a picture of an ecosystem going on. Ducks, fish, dolphins, starfishes and snails can be clearly seen in the middle of the door. Top of the door symbolizing clouds, rain and thunder linked with the bottom which is decorated with sea wave. A beautiful setting of this kind evoking the creation of God, a beautiful manifestation of life and industry.



Royal Arghavan
Luxury Door

Product Code: 3506

Information Table

INFORMATION	CODE	SIDE HEIGHT	MIDDLE HEIGHT	LENGHT	TOTALWEIGHT
DOUBLE DOOR	3506	260	280	330	730
SINGLE DOOR	3507	260	280	110	230
FENCE	3509	140	160	170	115
COLUMN	3508	260	300	60x60	280







Product Code: 3506



Royal Arghavan

Luxury Door

Royal Arghavan is designed to represent nature. At a glance, you'll manage to observe different plants in this particular gate which is inspired from nature. Nature has always been a great source of inspiration when it comes to our designs. Such a decoration is done out of respect for God and all he has created. All features involved in the production are made out of ductile Cast–Iron along with the newest molding techniques which have enabled us to create the most delicate and beautiful ferforge parts.



Royal Arghavan

Luxury Door & Fence




Product Code:

3506










Arghavan

Luxury Stair







Arghavan

Information Table

Luxury Door

INFORMATION	CODE	SIDE HEIGHT	MIDDLE HEIGHT	LENGHT	TOTAL WEIGHT
DOUBLE DOOR	3429	220	310	330	560
SINGLE DOOR	3430	220	275	110	180
FENCE	3431	110	160	180	115
COLUMN	3432	220	220	50x50	150

Door weights are calculated without frames. According to order, weights will Recalculate







Daste Go.

Although, delicacy and art is used by experienced Samen's blacksmiths in this product but, harshness, violence and roughness is eye catching, a contradiction of this type gives a special beauty. Precision welding art and bending in this door shows the best art of blacksmiths.

Luxury Door



Product Code: 3419








Daste Gol

Luxury Door











Dayereh Mosavar

Luxury Door & Fence






Information Table

INFORMATION	CODE	SIDE HEIGHT	MIDDLE HEIGHT	LENGHT	TOTALWEIGHT
DOUBLE DOOR	3433	220	285	330	570
SINGLE DOOR	3434	220	260	110	190
FENCE	3435	125	150	180	140
COLUMN	3436	220	235	50x50	145

Product Code: 3433








Dayereh Mosavar

Luxury Door

This Dayereh Mosavar door uses geometric design art. This art has created a magnificent facade using concentric circles. The harmony of the crown and the Dayereh Mosavar attracts the viewer's eye to the center of the door, which is made artistically symmetrical and creative.






Lux Chenaran

Different social classes has different tastes and needs, therefore successful companies always try to meet their customer's needs. Using simple designed door in building with complicated facades would let the doors more flashy and outstanding.

Product Code:

3503





Chenaran

DESIGN WORKING TIME (hr)

CastingTime:2
WeldingTime:100
PaintingTime:75

Information Table

INFORMATION	CODE	SIDE HEIGHT	MIDDLEHEIGHT	LENGHT	TOTALWEIGHT
DOUBLE DOOR	3504	280	330	330	620
SINGLE DOOR		280	290	110	260
COLUMN	3505	280	280	50x50	280









Custom Model Luxury Door









Chenaran









Product Code: 3504








Orkideh

Luxury Door

Iranian art and architect is an honor, looking at this door you can see the glory of Iranian art. Matting weaving of this metal door shows Iranian handcrafts.









Product Code: 3459



Orkideh

Information Table


INFORMATION	CODE	SIDE HEIGHT	MIDDLE HEIGHT	LENGHT	TOTALWEIGHT
DOUBLE DOOR	3459	240	305	330	630
SINGLE DOOR	3460	240	295	110	220
COLUMN	3461	240	285	45x45	225



Luxury

Combinations of the world-leading wrought iron art and old inscriptions are shown in this door. Deep attention into the door and inscription reminding beautiful old doors throws. It improves the attraction of your building.








Luxury Door


<u>a</u>	INFORMATION	CODE	SIDE HEIGHT	MIDDLE HEIGHT	LENGHT	TOTALWEIGHT
1 Table	DOUBLE DOOR	3294	340	340	330	1300
Information	SINGLE DOOR	3295	290	290	110	440
form	FENCE	3423	180	180	200	305
	COLUMN	3424	340	400	60x60	455



Product Code:

3294

Lux is designed in the most luxurious possible way. Lux resembles the highest class of royalty which is able to bring the most out of buildings with almost any architecture and design. Samen has always been after pleasing all kinds of customers from all walks of life. To suffices this feature, we have made use of our designing team which has tried their best to come up with a diverse set of designs.



Luxury Door















Information Table


INFORMATION	CODE	SIDE HEIGHT	MIDDLE HEIGHT	LENGHT	TOTALWEIGHT
DOUBLE DOOR	3403	240	280	330	690
SINGLE DOOR	3404	240	265	110	215
FENCE	3413	125	125	200	120
COLUMN	3414	240	315	45x45	210



Hakhamanesh







Luxury Door

Zanbagh

Information Table

INFORMATION	CODE	SIDE HEIGHT	MIDDLEHEIGHT	LENGHT	TOTALWEIGHT
DOUBLE DOOR	3378	260	345	330	600
SINGLE DOOR	3379	260	280	110	200
COLUMN	3380	260	280	43x43	225

Simple models and the so-called pole has many special fans among wrought iron lovers. Samen Company uses a simple & elegant design for frequently used doors. Designed square bars around the door is a new achievement of Samen Ferforge which caused the beautiful lines to be seen from all sides.

DESIGN WORKING TIME (hr)


CastingTime:10
WeldingTime:80
PaintingTime:75







Negin Luxury Door



Information Table

INFORMATION	CODE	SIDE HEIGHT	MIDDLE HEIGHT	LENGHT	TOTALWEIGHT
DOUBLE DOOR	3656	290	395	330	650
SINGLE DOOR	3657	250	280	110	210

Product Code:

3656









3117Height: 49 cm
Width (Max): 10 cm



3116Height: 65 cm
Width (Max): 42 cm



3112weight: 24.770 kg
Height: 75 cm
Width (Max): 40 cm



3113 weight: 11.250 kg Height: 55 cm Width (Max): 31 cm













Sanfrancisco Luxury Stairs

Sanfrancisco Luxury Stairs

Product Code:

2310